RESERVED FOR NOTES

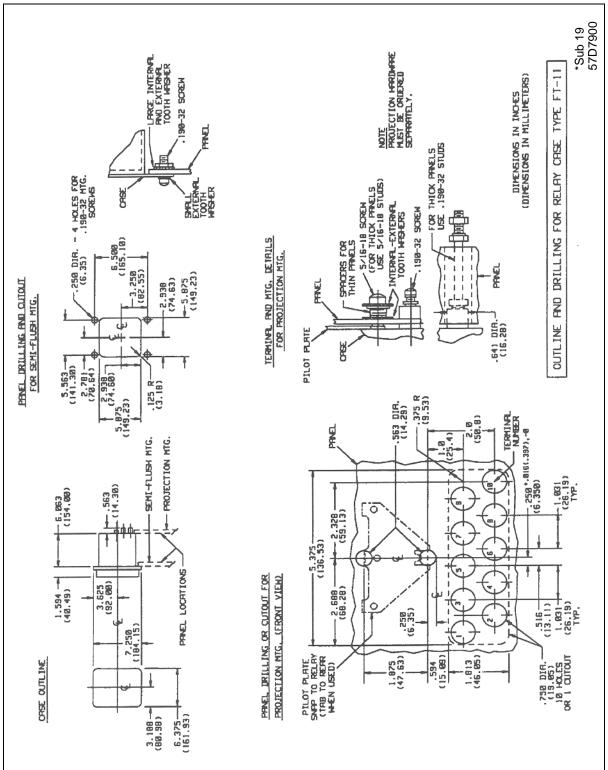


Figure 19: Outline and Drilling Plan for the Type CO Relay in the Type FT-11 Case

Denotes Change

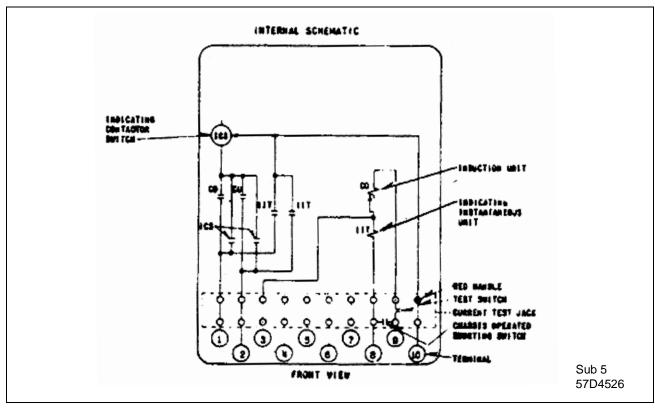


Figure 20: Internal Schematic of the Double Trip Circuit Closing Relay with Indicating Instantaneous Trip Unit.

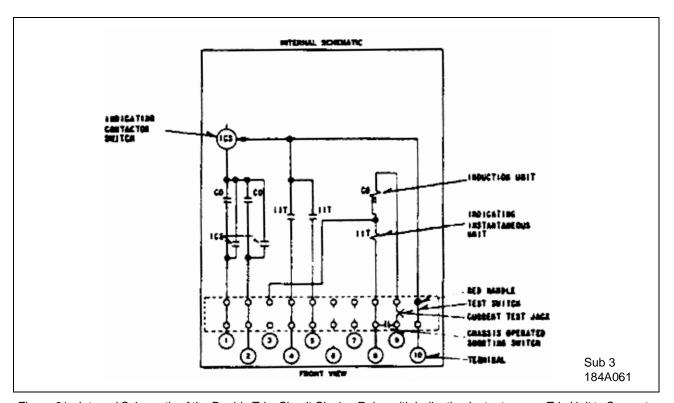


Figure 21: Internal Schematic of the Double Trip Circuit Closing Relay with Indicating Instantaneous Trip Unit to Separate Terminals.



ABB Automation Inc. 4300 Coral Ridge Drive Coral Springs Florida 33065

> TEL: 954-752-6700 FAX: 954-345-5329

visit our website at www.abbus.com/papd

Printed in U.S.A.